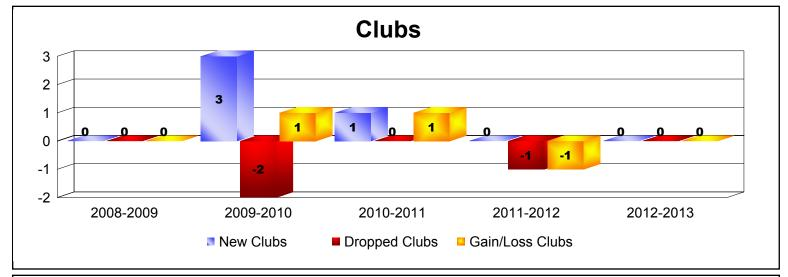
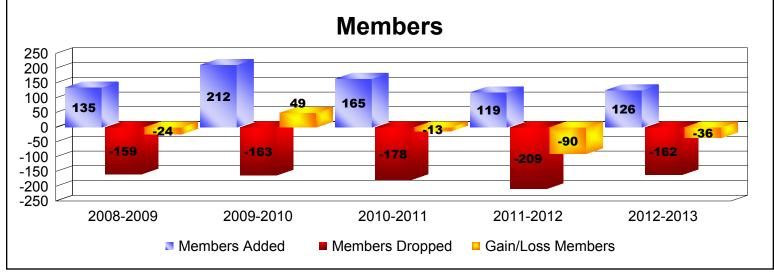
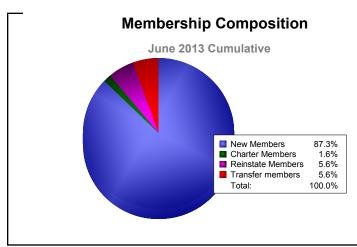
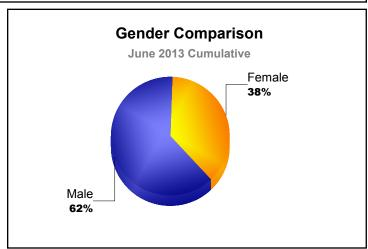
District 36 R As of June 2013 Cumulative

Year	New Clubs	Dropped Clubs	Gain/ Loss Clubs	New Members	Charter Members	Reinstate Members	Transfer Members	Total Member Added	Total Members Dropped	Gain/ Loss Members
2008-2009	0	0	0	115	0	5	15	135	-159	-24
2009-2010	3	-2	1	116	87	6	3	212	-163	49
2010-2011	1	0	1	116	35	6	8	165	-178	-13
2011-2012	0	-1	-1	96	2	15	6	119	-209	-90
2012-2013	0	0	0	110	2	7	7	126	-162	-36
Average	1	-1	0	111	25	8	8	151	-174	-23









MBR0065 Page 1 of 1 9/12/2013 11:20:30AM